

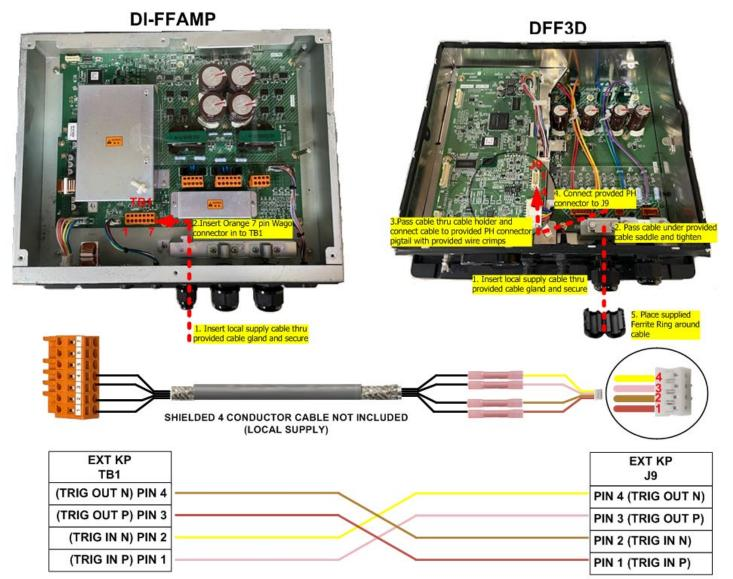
FURUNO

1. Items Supplied TX Synch Connection Kit



PN: 001-205-780-00

2. Example Connection Diagram



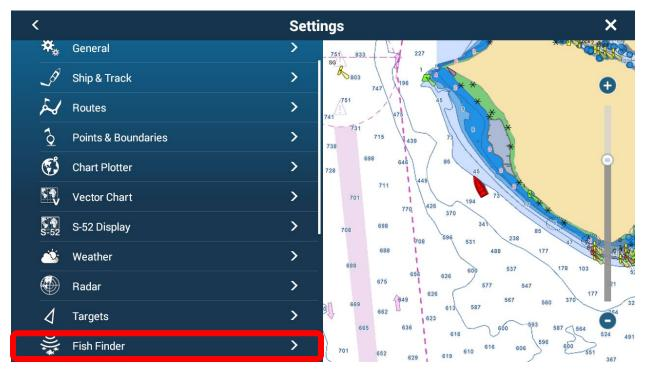
3. Setting Up TZtouch3 MFD

The following settings must be made on TZtouch3 MFD physically connected to the DI-FFAMP.

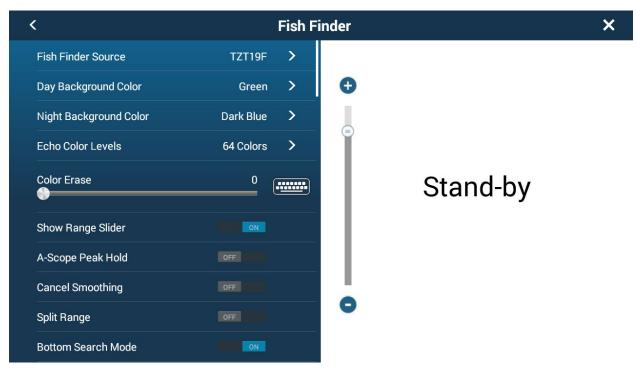
1. Select [Settings]



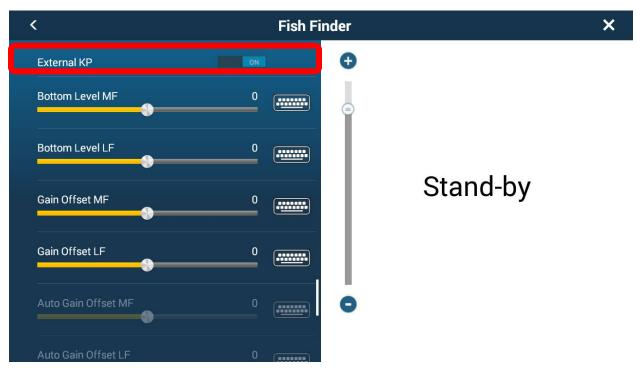
2. Select [Fish Finder]



3. Set [Fish Finder Source] to <u>TZtouch3 MFD that is physically connected to DI-FFAMP.</u>



4. Set [External KP] to ON



*Note: Set External KP setting to ON only for the internal/DI fish finder under fish finder menu. **DO NOT** set External KP to ON within the Multi-Beam Sonar menu. Not following this will cause the Multi-beam to stop transmitting.