

Multi-color High Performance X/S-BAND BlackBox RADAR DISPLAYING ARPA AND AIS TARGET INFORMATION

Models FAR-21x7-BB Series

- 12, 25 kW T/R UP X-band, 30 kW S-band
- Supports non-interlaced SXGA (1280 x 1024) monitors with DVI-D input
- Presentation of very high-quality radar image by employing new
 Digital Video Interface (DVI) techniques
- Advanced signal processing for improved detection in rough seas
- Up to four radar sets can be interconnected in the network without an extra device
- Standard ARPA plotting/tracking of 100 targets acquired automatically or manually
- Displays up to 1,000 AIS-equipped targets
- Easy operation by customizable function keys, trackball/wheel palm modules and rotary knobs



0000000

Photo: Control unit with optional monitor MU-190HD

www.furuno.com

The finest BlackBox Radar you can own o performance and a new user-friendly inte

FURUNO's FAR-21x7-BB series of X- and S-band BlackBox Radars are constructed with our finest commercial grade components and technology. These precision quality radar systems are designed for high end vessels and offer advanced target detection performance for safe navigation.

The BlackBox Radars work with virtually any size multi-sync SXGA (1280 x 1024) LCD or CRT monitor. Furuno also offers a premier line of high-quality LCD monitors that are a perfect compliment to the FAR-21x7-BB Radar series. FURUNO's MU-155C is a high-resolution LCD monitor that features a variety of features and inputs, including 2 RGB analog, 1 DVI-D and 3 NTSC/PAL video inputs. Connecting a high-resolution SXGA monitor provides crisp radar images, which are presented in selectable colors with a day and night background for easy observation in any lighting condition. Different colors are assigned for marks, symbols and text for user-friendly operation.

Target detection is enhanced by employing sophisticated signal processing techniques such as echo stretch, echo average and anti-clutter functions. With useful functions including ARPA, AIS target display, target trail, chart overlay and radar map, the operator can improve navigation efficiency and safety while cruising.

The radar antenna is available with 4, 6.5, or 8 ft radiator. For the X-band, the rotation speed is selectable from 24 rpm for standard radar or 42 rpm for high speed craft (HSC). The S-band radar is available with the antenna radiator of 10 or 12 feet. The S-band radar assures target detection in adverse weather where an X-band is heavily affected by sea or rain clutter.

FURUNO 12 N/2 DISPLAY RADAR HEAD UP RH ANT2 X-BAND PULSE M2 PICTURE 1 H IR OFF ES OFF

Menu icons

Various menu options can be easily selected with the use of the trackball and scroll

wheel. All of the settings are assigned to icons on the screen, which can be easily selected with single-hand operation.



Menu Item

(Scroll wheel and

push buttons)

(Cursor control)

Selector

Trackball

EBL control

ntrol





User Customizable Function Keys

Control Unit

An ergonomically designed control unit features a trackball, scroll wheel and operational push keys all organized in a functional and logical layout. A well organized menu structure ensures that all operation can be executed by trackball operation.



Photo: MU-150HD

The sunlight viewable MU-150HD is a 15" Color TFT LCD monitor and is an ideal match for the FAR-21x7-BB series. The monitor features 2 RGB analog, 1 DVI-D and 3 NTSC/PAL video inputs. Use the NTSC/PAL input for picture in picture (PIP).

Trackball Control Unit

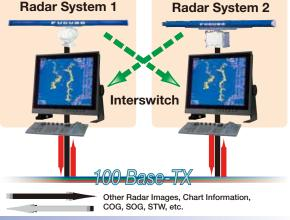
Use the Trackball Control Unit as a remote control for the main Control Unit, or as the main system controller for those helms with limited space.



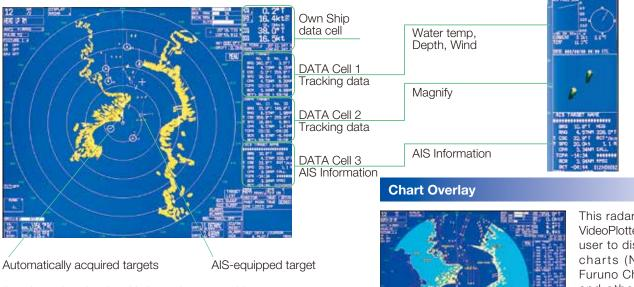


100 Base-TX Ethernet Network System

The radar can be connected to an Ethernet network for a variety of user requirements. Each of X- and S-band radars can be interconnected without requiring extra options. Up to four radar sets can be interchanged in the network. In addition, the essential navigational information including the electronic chart, L/L, COG, SOG, STW, etc., can be shared in the network.




AIS / ARPA



A variety of navigational information, own ship status, radar plotting data, wind, water temperature and information from other shipborne sensors are displayed in the cells.

Target Trails



The target trails feature generates monotone or gradual shading afterglow on all objects on the display. This feature is useful to show own ship movement and other ship tracks in a specific fishing operation. The trail time is adjustable at 30 seconds intervals or continuous.

Radar Map



This radar incorporates a VideoPlotter that allows the user to display electronic charts (Navionics and Furuno Charts), plot own and other ship's track, enable entry of waypoints/ routes, and make a radar map. A chart may be overlaid with the radar image. Optional card reader required.

Up to 200 waypoints and up to 30 routes can be stored. Each route may contain up to 30 waypoints. A radar map is a combination of map lines and marks. The radar map has the capacity of 20,000 points for lines and marks.

SPECIFICATIONS OF Models FAR-21x7-BB Series

.. .

			tenuation X-Band			Band
Radiato Length	r Type	XN-12AF 4 ft	XN-20AF 6.5 ft	= XN-24AF 8 ft	SN-30AF 10 ft	SN-36AF 12 ft
Beamw	idth(H)	1.9 20	1.23	0.95 20	2.3 25	1.8
Sidelob	e (within 10)	-24 dB	-28 dB	-28 dB	-24 dB	-24 dB
	e (outside 10)	-30 dB	-32 dB	-32 dB S-band 10 ft	-30 dB radiator usable	-30 dB e for a HSC
. Rotati						
X-Band Rotatio		24 rpm	1		42 rpm	
Gear Box		RSB-09		R	SB-097	
<u>S-Band</u> Rotatio		21/26 rp	m		45 rpm	
Gear B	ox F	SB-098	RSB-099	RSB-100 F	RSB-101 RSI	3-102
	nsceiver					
. Frequ		0440 14	00 M			
	X-band: S-band:	9410 MH 3050 MH				
	it power	2020 IVIH	2 ± 30 IVI	ΠZ		
Outpu		FAR-2117	F	AR-2127	FAR-21	37S
Outpu	t Power	12 kW		25 kW	30 kV	
Transc	eiver	RTR-078	F	RTR-079	RTR-0	80
. Pulsel	ength/PRR					
	Range sc	· · · ·	Pulselen	gth (µs)	PRR (Hz)	
	0.125, 0.2	25	0.07		3000	
	0.5		0.07, 0.		3000	00
	0.75, 1.5 3		0.07, 0.		3000, 15	
	3 6			3, 0.5, 0.7 , 0.7, 1.2	3000, 15 1500, 10	
	12, 24		0.5, 0.7		1000, 60	
	48,96		1.2	,	600	0
. I.F.	,	Logarithmi			000	
5. Bandv	width	0				
	Short puls		40 MHz			
	Middle pu		10 MHz			
	Long puls	se:	3 MHz			
Kadar I	Display ıy Unit (Loca	ally arrange	od)			
. Dispid	Type:	ally arrange		erlaced, Mu	lti-svnc mc	nitor (DVI-
	Resolutio	n		1280 x 1024		
. Range	e scales and		(1200 X 102		
				5, 3, 6, 12	, 24, 48,	96
		025, .05, .			, 4, 8,	10
	um range			n 0.75 nm ra		
	e discrimina			n 0.75 nm ra	ange scale	
0	e ring accur		+0.2 %	0	NI-01-11	NI-JUL 11
6. Prese 7. ARPA				o, Course-Up), North-Up	, inorth-Up
	Acquisitic	n:	100 targ		of all associate	irod torrat
	Tracking:		in 0.1 to	tic tracking	or all acqu	irea largets
	isplay (Data	input from				
,,, 10 D	Targets:		1,000 ta			
			.,			
Power	Supply	(specify wł	nen order	ing)		
	ssor Unit					
				, 50/60 Hz,		
				n at 24 VDC		
				n at 24 VDC	;)	
) /		1ø, 50/60	Hz with	KU-1803		
2. Anten	na Unit FAR-2137	70 DD.				
	FAR-213	1 S-DD:				
			· 000 1/A	C 24 601	17. JOU ////	2 2 A EUI
	200 VAC,	3ø, 50 Hz		C, 3ø, 60 H		
	200 VAC, 440 VAC,	3ø, 50 Hz	z; 110 VA	C, 3ø, 60 H		

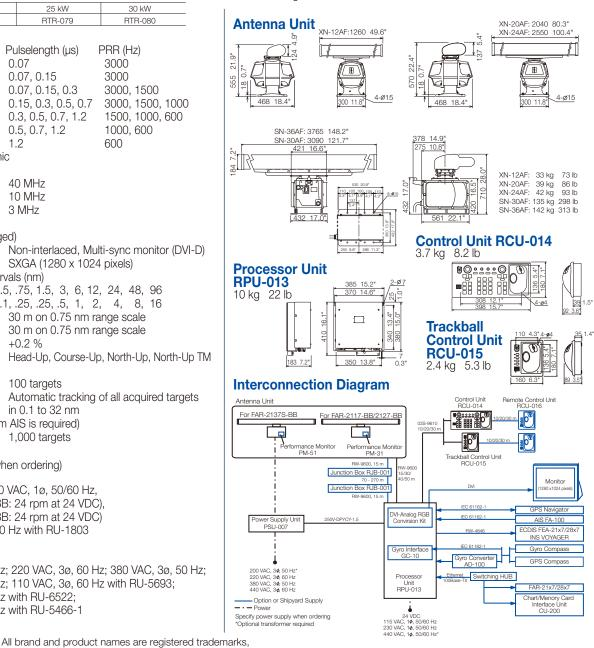
Equipment List Standard

1. Processor Unit RPU-013

- 1 unit 2. Control Unit RCU-014 or Trackball Control Unit RCU-015 1 unit (Specify when ordering)
- 3. Antenna Unit with cable, 15/30/40/50 m 1 pc
- 4. Power Supply unit PSU-007 for FAR-2137S 1 unit
- 5. Standard Spare Parts and Installation Materials

Option

- 1. Performance Monitor PM-31 for X-band, PM-51 for S-band
- 2. Remote Control Unit RCU-016
- 3. Gyro Interface GC-10
- 4. DVI-Analog RGB Conversion Kit OP03-180
- 5. RGB Connector DSUB-BNC-1 (for VDR)
- 6. Chart/Memory Card Interface Unit CU-200-FAR
- 7. Transformer RU-1803/5466-1/5693/6522
- 8. Rectifier RU-3424/1746B
- 9. Junction Box RJB-001 (for expanded antenna cable, 100-300 m)
- 10. Antenna Cable RW-9600
- 11. Switching Hub HUB-100



SPECIFICATIONS SUBJECT TO CHANGE WITHOUT NOTICE

FURUNO SVERIGE AB Västra Frölunda, Swe www.furuno.se FURUNO FINLAND OY

FURUNO DEUTSCHLAND GmbH Rellingen, Germany www.furuno.de FURUNO HELLAS S.A. Piraeus, Greeo www.furuno.gr FURUNO (CYPRUS) LTD

FURUNO SHANGHAI CO., LTD. Shanghai, China www.furuno.com/cn

> 1412PDF Printed in Japan Catalogue No. R-187d

FURUNO (UK) LIMITED Havant, Hampshire, U.K. www.furuno.co.uk FURUNO FRANCE S.A.S. Bordeaux-Mérignac, France www.furuno.fr

Beware of similar products

FURUNO ELECTRIC CO., LTD.

Nishinomiya, Hyogo, Japan www.furuno.com

Camas, Washington, U.S.A. www.furunousa.com

FURUNO U.S.A., INC.

FURUNO ITALIA S.R.L. Gatteo Mare, Italy www.furuno.it FURUNO ESPAÑA S.A. Madrid, Spain www.furuno.es FURUNO DANMARK A/S Hvidovre, Denmark **FURUNO NORGE A/S** Ålesund, Norway www.furuno.no

trademarks or service marks of their respective holders.

Espoo, Finland www.furuno.fi FURUNO POLSKA Sp. Z o.o. Gdynia, Poland www.furuno.pl FURUNO EURUS LLC St. Petersburg, Russian F www.furuno.com.ru

RICO (PTE) LTD Singapore www.rico.com.sg

Limassol, Cyprus www.furuno.com.cy